











Tree	 <p>Adenanthos sericea WOOLLY BUSH</p>
Description	Known commonly as 'Woolly Bush', this Australian shrub-like tree is covered in fine, ferny silver grey/green foliage giving it a 'soft' appearance and soft to the touch. A great tree with brilliant red small flowers in amongst the foliage.
Foliage	 Evergreen
Form	 Shrub
Mature Size	3.5 x 1.5m
Uses	This is an attractive native shrub-like tree used for contrast in the landscape, as a specimen tree or can be hedged for a unique soft effect. Tip pruning gives the bush a great shape although pruning is not necessary. Great native alternative to a Christmas tree when grown in a pot.
Position & Soil	Very drought tolerant and low maintenance as it requires very little water. Prefers dry summers rather than a humid climate.
Features	<ul style="list-style-type: none">  Small  Evergreen  Shrub  Bird Attracting  Feature Foliage  Informal Screening  Native
Pot sizes in production	
Substitutes	

strongly recommended that users enquire about product availability independently of this source.