













Tree	 <p>Lophostemon suaveolens SWAMP BOX, SWAMP TURPENTINE</p>
Description	<p>This hardy Australian native tree has a fast-growing and weeping habit, dull green foliage and small clusters of creamy-white flowers that appear in spring and summer.</p>
Foliage	<p> Evergreen</p>
Form	<p> Oval</p>
Mature Size	<p>10-18 x 7-10m</p>
Uses	<p>This variable height tree is mostly used as a shade tree on farms, paddocks and large properties. It is known as a good source of honey for bees and butterfly attracting. Can provide useful timber. Minor koala food source, but useful for habitat creation for native wildlife.</p>
Position & Soil	<p>It prefers full sun in moist/wet soil and tropic to sub-tropic conditions but also grows well in areas offering a temperate to warm climate. Will tolerate wet conditions and flooding and salt air in coastal conditions.</p>
Features	<ul style="list-style-type: none">  Medium  Evergreen  Oval  Bird Attracting  Coastal  Group Planting  Informal Screening  Native  Shade Tree
Pot sizes in production	<p>• 40cm/27L (1.2-1.5m)</p>
Substitutes	

information and its suitability to your needs. All material listed on the Speciality Trees website, its associated links and product sheets are varieties either ready for sale or in production. This is an information source and not confirmation of availability. It is strongly recommended that users enquire about product availability independently of this source.